# 25 years of the Drake Relays Marathon (1969 to 1993)

The marathon commemorates the legendary feat of a Greek soldier who, in 490 B.C., ran from Marathon to Athens, a distance of about 25 miles, to bring news of his countrymen's victory over the Persians. In 1924 the Olympic Marathon distance was standardized at 42,195 meters.

1969

The first Drake Relays Marathon was held in 1969 in a steady rain. Twenty-two men started at the Iowa State Capital and Jay Dirkson, in a time of 2:35:17, was the first of nineteen who made it to finish at Drake Stadium.

The inaugural race was slightly marred when the lead vehicle missed a turn toward the end of the race and took some of the runners on an unplanned detour, which added about one-half mile to the length of the course. Even with the added distance, the finishing times were remarkable! Seventy-three percent of the runners finished under three hours, and the last finisher came in with a respectable 3:34. Joe Henderson, who had attended Drake University and is now the West Cost Editor for Runner's World magazine, finished in 12th place with a time of 2:59:13. There were no women entered in the 1969 event; women had been lead to believe that they were unable to run that far.

1970

Bruce Mortenson won the 1970 Marathon, setting the course record of 2:33:27.

time of 2:25:49, were disqualified.

1971

Bruce Mortenson defended his crown winning 1971 Marathon, setting another course record of 2:27:33.



Dirkson wins first Drake Relays Marathon, 1969

1972

5′6", 105 lb. Lucian Rosa won the first of his three Drake titles in a record 2:22:13. This fourth running of the Drake Marathon was the most controversial in its history, and produced agitated feelings among some of the runners. An incident occurred near the twenty-mile mark, when several of the lead runners missed a turn.



1973

The number of entries had increased to 106, and for the first time, women had entered the race. But the women who participated were overcome by fatigued by the nineteen mile mark, and were unable to finish. Lucian Rosa, won again in 2:25:18.

When they realized that they had run off the course, two of the runners accepted a ride back to the point where they were suppose to have turned, and began running again from there. Two other runners, who also ran off course at the same place, didn't accept a ride. These two lodged a protest, complaining that the two accepting the ride, who were running behind them before missing the turn, should be disqualified. The Drake officials ruled in favor of the protest. Robert Wagner and Ron Daws, who finished 2nd and 3rd respectively, both with a

1974

The following year, 1974, Kathy Lynch, running with 126 men, became the first woman to finish the Drake Marathon, in a time of 5:31. John Lesch finished over six minutes ahead of the second place runner with a winning time of 2:26:03.

1975

Lucian Rosa won for the third time in four years, and set a course record of 2:18:57. Doreen Mowers won the woman's division 3:47:29.

Rosa 3 time winner (1972, 1973 & 1975)

As more and more runners were beginning to enter the Marathon (over 200 in 1975), course problems were beginning to surface. Pete Elliott, a runner from the Chicago area criticized the race, charging that there was virtually no traffic control, making it very dangerous for the runners.

## 1976

The Marathon was one of the most competitive in Drake's history, when over 10% of the 275 who entered, finished in under 2:40. Gregory Carlsberg and Janice Arenz won in 2:22:25 and 3:17:11 respectively.

## 1977

David Jones won the 1977 Marathon in 2:23:49, and Mary Burns set a new women's record in 2:57:41.

## 1978

The 1977 field had increased to 503 with 414 finishers, and in 1978 it exploded! There were 1001 who officially entered (933 men, 68 women) and 805 finished. The race was won by Charlie McMullen in 2:15:19, and Janice Arenz in 2:47:46; both stand as Drake Marathon records.

The Marathon was now out of control. The problem of regulating Saturday traffic on congested streets for over 1000 runners was so enormous that it seemed impractical to continue trying. So, two major decisions were made. First, a new rural course would be used to help ease some of the awful traffic problems and to aid runner safety. Second, the day of the race would be changed from Saturday to Sunday. This was done, because the addition of events to Saturday's track program made the finish in the stadium

Start of the marathon in the shadow of the Capitol.

difficult and confusing for the athletes, spectators and officials. In 1978, Charlie McMullen ran onto the stadium track while an event was still under way!



Jones wearing the crown as the 1977 men's winner.

While these decisions seemed prudent to the organizers, the runners weren't as circumspect about the changes. The runners thought that they were being denied the opportunity to participate in the excitement of finishing in front of 18,000 cheering fans with the other Relays' events. This, combined with the increase of the entry fee from \$5 to \$10, seemed to be the main causes of the decline in participation.

## 1979

674 runners started and 580 finished. The race was won by Don Helfner in 2:26:02, and D. Terris in 3:12:38.


The new rural course was not well received by the runners. The route was fairly hilly, with 4/5ths of it being run on country roads north of town. After finishing, Helfner was asked what he thought of the course. He described it with one word ---- brutal!

## 1980

John Wellerding won in 2:23:11, and Kathy Molitor was the women's champion, winning with an excellent time of 2:51:10. The number of runners entering dropped to 503, with 433 finishing.

## 1981

The field was down to 470, and with the temperature in the 80's, only 371 were able to finish. The race for first place was between Phil Coppess and Shane Dooley. At 17 miles Coppess had a 90 second lead; at the finish there were






1980 winners Iowa great John Wellerding and Kathy Molitor.

only 7 seconds separating them. Coppess won in 2:26:05. The third place runner finished nearly 9 minutes later. The first woman was Barbara Kolbach with a time of 3:04:22

The heat of the 1981 race really seemed to bring out the beast in the marathoners; criticism of the race was at an all-time high. Drake responded by inviting members of the TRAFFIC running club to assist with organizing the 1982 event. A new in-town course was designed and painstakingly measured; more and better aid stations were added, and there was a committee of volunteers to pay attention to all of the details.

1982 The Marathon was held in nearly perfect weather conditions with 511



McGuire 1982 winner.

starting and 419 finishing. Pat McGuire pulled away at the 20 mile mark, finishing in 2:22:31, and Karen Folley won in 2:59:24. Even though the last 4.5 miles of the new course were rolling and uphill, the the marathoners enjoyed the new route.

## 1983

The race, which was plagued by strong winds, the entries increased to 706, the second largest in Drake's history. Keith Fevold won in a spectacular come-frombehind victory, in 2:34:40. Marsha Yokas lead for nearly the entire distance to win in 3:01:48.

The following year, Bob Clark, who had been the Marathon Director since 1969, decided to assume other Relay responsibilities and step down from the position he had held for fifteen years. It was in 1984 that the Capital Striders began directing

the Drake Relays Marathon. It was also the year that Bankers Trust first became the primary sponsor.



DeAnda in 1986 breaks the finish tave.

## 1984

The 16th annual Marathon course had to be altered because of high water in Water Works Park, and many of the runners seemed to like the alternate Fleur Drive and Ingersoll route. The race was won by Pete Melms in 2:26:22, and Sharon Greenwood in 2:51:22, who finished over twelve minutes ahead of the runner-up! Three men, Melms, Shane Dooley, and Raul DeAnda, managed to finish before a cold driving rain began making conditions miserable. Of the 640 who entered, 540 managed to endure the chilling downpour to the finish.

## 1985

The weather for the 1985 race was a different story. About an hour into the race the skies cleared, and the sun began to take its toll on the 394 who were able to finish. Tim Skopec fought through the heat to win easily in 2:27:19. Cindy Swoyer won the women's title in 3:06:52. Scott Little finished in 4:55:15, and at nine years old is the youngest runner to have finished the Drake Marathon.

## 1986

The temperature was just as high. 459 runners started from the State Capitol at 8:30 a.m., with the temperature at 66 degrees and the relative humidity at 78 percent. By noon the temperature was in the mid-70's, and in the end, 392 were able to finish. After finishing 3rd in 1984 and 2nd in 1985, this year Raul DeAnda crossed the finish-line first in 2:29:38. Raul finished about four minutes ahead of runner-up Shane Dooley, who had finished in second place for the fourth time. The women's champion was Paula Brackelsberg, who won by nearly seven minutes in 3:03:32.



Carr wins 1987 crown.

### 1987

For the third year in a row, the heat was on. When the 1987 field of 380 began its tour of Des Moines the temperature was 58



Kauder wins 1987 on a warm day.

degrees. Two and a half hours later it was 75 degrees, and by noon, with 250 runners still on the course, it was up to 77 degrees. Phil Kauder managed to hold off a fast closing Keith Fevold to win by 24 seconds in 2:36:18. The heat had taken a tax on the 5-foot 1-inch, 101-pound women's winner, Laura Carr, as she had slowed to a walk on the Clark Street hill, near the finish. But Laura still won convincingly in 3:17:53. The last of the 321 finishers made it to Drake Stadium in 5:46, and was well tanned.

## 1988

For the 1988 race there was a dramatic change. For the first time in its 19 year history, the Marathon would neither start at the State Capitol or finish at Drake Stadium. The change was caused by the decision to add a 10 kilometer road race to the Drake Relays schedule. Dozens of scenarios were discussed. Finally it was decided that the Marathon would be moved back to Saturday, and that both the Marathon and the 10 km would start in the Stadium and finish downtown.

The start of the 1988
Marathon was moved to a slightly earlier time, 8:00
a.m., as 450 runners began on the Jim Duncan Track, in Drake Stadium. Phil Kauder returned to defend his title, but Darrell Ziems sprinted past him in the

quarter mile, and on for the victory in 2:35:13. Jane Tompkins-Lundgren easily won the women's title in 3:02:54. The number of finishers increased by exactly 100 over the previous year, to 421.

## 1989

The Marathon course had to be changed again in 1989. At around 9 miles the 1988 course traveled through the Iowa State Fair grounds. The Fair officials thought that they couldn't provide enough protection for the runners (the Fair grounds is not a province of the city of Des Moines), and denied permission for use of the roads in the future. Also eliminated was the infamous "Devil's Triangle", but the basic shape and layout of the course remained the same.



1988 start in Drake Stadium.

## 1989


The start of the race was moved to 7:00 a.m. Phil Kauder and Jeff Wubbena fought it out for 20 miles, where Wubbena took the lead and went on to win in 2:29:44. The women's winner, Connie Franke, running her first marathon, finished in 3:06:29, three minutes ahead of the runner-up. Strong, cold, westerly winds inhibited the 334 Marathon finishers. This was the first year that the 10K offered prize money: \$17,000.

## 1990

The course was changed for the third time in as many years. The new course started at the Stadium, made three loops through scenic west-side neighborhoods and finished downtown. This was also the first of the two years that the 10K was a member of the ARRA race curcuit, offering over \$20,000 in prize money. The Marathon began at 7:25 a.m. with 451 runners being greeted by strong winds and 35-degree temperatures that had a wind chill of 9 degrees. The race was won handily by Jim Pelarske in 2:25:57, and Ann Vestle in 3:15:37. 377 marathoners managed to finish the bone chilling race.

## 1991

The 415 entrants for the 1991 Marathon were treated with nice 56 degree temperatures at the start. And 356 made it to the finish, headed by Brian McCollor in 2:27:46. The woman's winner, Jill Anderson, said after the race that it was only a training run for her, but still won by over 23 minutes in 3:02:05.



Fevold 3-time winners (1983, 1992 & 1993)

## 1992

For the 1992 race, runners were, again, greeted by less than ideal conditions: cold temperatures and strong winds. However the cold weather was to Keith Fevold's liking, as he crossed the finish line to win his second Drake title in 2:31:31. Julie Wilson won the woman's division with a time of 2:58:18. Only 297 runners finished the 24th annual Marathon; the lowest total since 1976. The 10K still had prize money totaling \$15,000.

## 1993

The most significant change in the Drake Relays Marathon, since its start took place in 1993. The 25th running of the Marathon would be its last. The decision to end the Marathon was an emotional and difficult one. It was loosing support, and if the trend continued, and there was nothing to indicate that it wouldn't, there soon would not be enough participants to justify the expense and effort. So it was decided that rather than allow the Marathon to die of attrition, to try and go out on a high note. A high it was as 526 runners finished the end of an era in Iowa running. Keith Fevold won the men's division in 2:33:08, the second 3-time winner in Drake history. The inaugural 8k was well received with 1000 runners. Joe Henderson, Runner's World Editior and finisher of the 1st, 10th and 25th Drake Relays Marathon, summed it up, "The race went out in style".




1993 last finish on 25th Street on the Drake Campus.

YEARLY WINNERS MEN			
1969	Jay Dirksen, Brookings, SD	2:35:17	
1970	Bruce Mortensen, TC Track Club	2:33:27	
1971	Bruce Mortensen, TC Track Club	2:27:23	
1972	Lucian Rosa, Wisconsin-Parkside	2:22:13	
1973	Lucian Rosa, Wisconsin-Parkside	2:25:18	
1974	John Lesch, Chicago Track Club	2:26:03	
1975	Lucian Rosa, Wisconsin-Parkside	2:18:57	
1976	Greg Carlberg, Plains TC	2:22:25	
1977	Dave Jones, Owatonn, MN	2:23:49	
1978	Charlie McMullen, Lake Ozark, MO	2:15:19	
1979	Don Heifer, Champaign, IL	2:26:02	
1980	John Wellerding, Bettendorf	2:23:11	
1981	Phil Coppess, Clinton	2:26:05	
1982	Pat McGuire, Idaho Springs, CO	2:22:31	
1983	Keith Fevold, Des Moines	2:34:40	
1984	Pete Melms, Milwaukee, WI	2:26:22	
1985	Tim Skopec, Iowa City	2:27:19	
1986	Raul DeAnda, Des Moines	2:29:38	
1987	Phil Kauder, Cascade	2:36:18	
1988	Darell Ziems, Ft Dodge	2:35:12	
1989	Jeff Wubbena, Ft Dodge	2:29:24	
1990	James Pelarskie, St Cloud, MN	2:25:57	
1991	Brian McColler, St Paul, MN	2:27:46	
1992	Keith Fevold, Des Moines	2:31:31	
1993	Keith Fevold, Des Moines	2:33:08	
3.65	NIC 1 222/4 1 :	`	
ME	<b>N Sub-2:30</b> (* yearly win:	ner)	
	arlie McMullen*	2.15.19	

1. Charlie McMullen*	2:15:19	′78
2. Lucian Rosa*	2:18:57	′75
3. Allen Zutterland	2:20:51	′78
4. Dennis Delmont	2:21:10	′75
5. Lucian Rosa*	2:22:13	′72
6. Gregory Carlsberg*	2:22:25	′76
7. Pat McGuire*	2:22:31	<sup>'82</sup>
8. Bruce Mortenson	2:22:55	′78
9. John Wellerding*	2:23:11	<b>'</b> 80
10. Barney Klecker	2:23:23	'78
11. Denise Delmott	2:23:38	'78
12. Charles Burrows	2:23:34	′76
13. David Jones*	2:23:49	′77
14. Patrick Rupel	2:23:51	′75
15. Ray Fredrickson	2:23:58	′76
16. Barney Klecker	2:24:24	′77
17. Kurt Graves	2:24:24	<sup>'82</sup>
18. Bruce Mortenson	2:24:40	′76
19. Gorden Cookshaw	2:25:17	′78
20. Lucian Rosa*	2:25:18	′73
21. Tim Skopec	2:25:45	′82
22. Bruce Mortenson	2:25:47	′77
23. James Pelarske*	2:25:57	'90
24. Don Helfner*	2:26:02	′79
25. John Lesch*	2:26:03	′74
26. Mike Francis	2:26:04	′78
27. Phil Coppess*	2:26:05	'81
28. Shane Dooley	2:26:12	′81
29. Shane Dooley	2:26:14	'82
30. Pete Melms*	2:26:22	'8 <b>4</b>

31. Michael Seaman	2:26:30	′76
32. Dennis Spencer	2:26:34	′72
33. Dave Bradley	2:26:45	<b>'82</b>
34. John Perry	2:26:49	′75
35. Shane Dooley	2:27:02	<b>'84</b>
36. Tony Brian	2:27:03	′73
37. Jeff Ford	2:27:07	′75
38. Denton Childes	2:27:18	′78
39. Tim Skopec*	2:27:19	<b>'</b> 85
40. Bruce Mortenson*	2:27:23	′71
41. Paul Raether	2:27:23	′76
42. Raul DeAnda	2:27:31	'84
43. Charles Warthan	2:27:45	′72
44.Brian McCollor*	2:27:46	'91
45. Dave Chilko	2:28:06	′75
46. Scott Fenstermaker	2:28:14	'84
47. Joe Perske	2:28:17	'91
48. John Samore	2:28:17	′77
49. Don Amunson	2:28:25	′77
50. David Harris	2:28:28	′78
51. Charlie Worlkon	2:28:30	′71
52. Mike Seaman	2:28:30	′79
53. Paul Budnik	2:28:31	′84
54. Mike Seaman	2:28:44	′77
54. Tim Soden	2:28:44	′78
55. Mike Seaman	2:28:45	′78
56. Shane Dooley	2:28:48	′80
58. Kim Sprain	2:28:53	′84
59. Mark Nelson	2:28:54	′77
60. Terry Drew	2:29:16	′79
61. Bruce Hannula	2:29:17	′73
62. Bill Hitz	2:29:18	′78
63. Jeff Wubbena*	2:29:24	′89
64. Brian Pelletier	2:29:24	'91
65. Peter Elliott	2:29:28	′75
66. Brian Claxton	2:29:33	777
67. Jeff Wubbena	2:29:38	'90
68. Raul DeAnda*	2:29:39	′86
69. Pat Patrie	2:29:55	′84
Keith Fevold*	2:31:31	'92
Keith Fevold*	2:33:08	'93
Bruce Mortensen*	2:33:37	'70
Keith Fevold*	2:34:40	'83
Darrell Ziems*	2:35:12	'88
Jay Dirksen*	2:35:17	'69
Phil Kauder*	2:36:18	'87
I III Naudei	2.50.10	07



Phil Coppess after his 1981 victory in 80 degree heat.

#### YEARLY WINNERS -- WOMEN Kathy Lynch, Cedar Rapids (?) 5:31:?? 1975 Doreen Mowers, Iowa City 3:37:29 1976 Janice Arenz, St Paul, MN 3:17:11 1977 Mary Burns, Iowa City 2:57:41 1978 Janice Arenz, St. Paul, MN 2:47:46 1979 Dorothy Williams-Tevis, Ames 3:12:38 Kathy Molitor, Houston, TX 1980 2:51:10 Barbara Kolbach, Iowa City 1981 3:04:22 Karen Kunz-Foley, Ames 1982 2:59:24 Marsha Yokas, Oelwein 3:01:48 1983 1984 Sharon Greenwood, Cedar Rapids 2:51:22 1985 Cindy Swoyer, Wichita, KS 3:06:51 Paula Brackelsberg, Ames 1886 3:03:32 Lora Carr, Burlington 1987 3:17:54 Jane Tompkins-Lundgren, M-town 1988 3:02:53 Connie Franke, Waterloo 1989 3:06:29 1990 Ann Vestle, Cedar Rapids 3:15:37 1991 Jill Anderson, Duluth, MN 3:02:05 1992 Julie Wilson, Iowa City 2:58:18

\_\_\_\_\_\_

Jane Moser, Madison, WI

1993

## WOMEN Sub-3:15 (\* yearly winner)

3:06:05

	_	,
1. Janice Arenz*	2:47:46	′78
2. Kathy Molitor*	2:51:10	′80
3. Sharon Greenwood*	2:51:22	'84
4. Mary Burns*	2:57:41	′77
5. Julie Wilson*	2:58:18	'92
6. Janice Arenz	2:58:30	′77
7. Karen Foley*	2:59:24	′82
8. Carol Young	2:59:47	′78
9. Marsha Yokas*	3:01:48	<b>'</b> 83
10. Jill Anderson*	3:02:05	'91
11. Sue Patterson	3:02:41	<b>'</b> 80
12. Jane T-Lundgren*	3:02:53	<b>'</b> 88
13. Paula Brackelsberg*	3:03:32	′86
14. Karen Foley	3:03:43	'84
15. Barbara Kolbach*	3:04:22	<b>'</b> 81
16. Monica McGavin	3:04:49	'84
17. Cathy Blankenship	3:04:52	'92
18. Karen Foley	3:05:07	′81
19. Tina Gandy	3:05:15	′78
20. Jane Moser*	3:06:05	'93
21. Connie Franke*	3:06:29	<b>'</b> 89
22. Cheryle Westrum	3:06:46	'78
23. Cindy Swoyer*	3:06:52	<b>'</b> 85
24. Sue Patterson	3:07:05	'81
25. Jennifer Bishop	3:07:10	'92
26. Cindy Tke	3:07:12	′77
27. Diane Carney	3:07:17	<b>'</b> 83
28. Sue Patterson	3:07:33	′82
29. Sarah Bland	3:09:30	<b>'</b> 89
30. Linda Schissel	3:09:41	<b>'</b> 88
31. Marsha Yokas	3:10:38	<b>'</b> 88
32. Linda Schissel	3:10:50	′86
33. Cindy Swoyer	3:10:53	<b>'</b> 80
34. Muriel Naumann	3:11:22	'84
35. Cindy Swoyer	3:11:31	'84
36. Dawn Poole	3:12:07	'92

37. Kathleen Freeland	3:12:16	′89
38. Beth Sutter	3:12:19	<b>'84</b>
39. Laura Tremmel	3:12:23	′83
40. D. Willian Tevis*	3:12:38	′79
41. Sue Boley	3:12:50	′82
42. Susan Ensminger	3:13:30	′84
43. Monica McGavin	3:14:21	′83
44. Stacy Roberts	3:14:48	'89
Ann Vestle*	3:15:37	'90
Janice Arenz*	3:17:11	'76
Lora Carr*	3:17:54	'87
Doreen Mower*	3:37:29	'75
Kathy Lynch*	5:31:??	'74

YEAR FINISHERS

1969	19
1970	50
1971	70
1972	90
1973	106
1974	128
1975	200
1976	275
1977	414
1978	805
1979	580
1980	433
1981	371
1982	419
1983	570
1984	540
1985	394
1986	392
1987	321
1988	421
1989	334
1990	377
1991	356
1992	297
1993	526



Janice Arenz race record holder, 2:47:46 in 1978